# ENTEGRA

### COACH®

### Vision

Serial #: 1JSMEABP5R1AS8117 Model: 29S VISION MHA VIN#: 1F65F5DN8P0A10215 Model Year: 2024 Dealer Name: NATIONAL INDOOR RV CENTERS

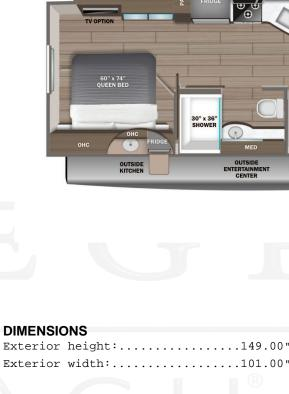
1350 HURRICANE SHOALS ROAD LAWRENCEVILLE, GA 30043 

6.0

		USA	
Standard Equipment		Optional Equipment	
	ARE STANDARD ON THIS MODEL EXTRA CHARGE	OPTIONAL EQUIPMENT INSTALLI BY MANUFACTU	
STANDARD EXTERIOR EQUIPMENT - Ford® F53 chassis - GVWR - 18,000 lb. - 7.3L V-8 335 HP engine with 468 ftlb. torque - 6-speed automatic TorqShift® transmission with overdrive and tow haul mode - 210-amp alternator - Catalytic converter theft deterrent - G-rated highway tires-245/70R19.5 - Front and rear disc, 4-wheel anti-lock brakes - 5,000 lb. rear hitch receiver with dual connector and 7-pin plug - 12V chassis battery - 80 gal. fuel tank - TuffShell <sup>TM</sup> vacuum-bond laminated roof, floor and sidewalls - Bead-foam insulation (R-24 max roof, R-9 max floor, R-8 max walls) - One-piece, seamless fiberglass front cap with partial paint - Fiberglass exterior walls with vinyl graphics - Automatic hydraulic leveling jacks - Frameless windows - Entrance door with industry's largest travel-view window - Electric-powered entrance steps - Lockable pass-through storage compartments with metal slam latches - Third brake light - 4 in. tube bumper with sewer hose storage - Roof ladder - Prep for satellite dish - Cable TV hookup with RG-6 coax - Winegard 2.0 Wi-Fi/4G antenna - 5,500W generator - 200W solar panel with dual controller - (2) 6V AGM (220ah) house batteries on slideout tray - Transfer switch with reverse polarity protection - 50-amp electrical service - 16.5 gal. propane tank (56 lb.) - LP quick-connect hookup - Heated holding tanks (12V pads) - Exterior utility center - Winterization drain system - Black tank flush - Outside shower - 12V demand water pump - Water filtration system - CUSTOMER VALUE PACKAGE	STANDARD INTERIOR EQUIPMENT 120 in. panoramic windshield Swivel driver and passenger seats 6-way power driver seat Soft-touch, vinyl-wrapped automotive dash Titt steering wheel Cruise control Hill start assist Electronic stability control Traction control Auxiliary start Power front privacy shade with manual side privacy shades 84 in. interior ceiling height High-intensity recessed LED ceiling lights LED-lit hardwood fascia Hardwood cabinet doors and drawer fronts Ball-bearing drawer guides 15,000 BTU A/C unit with heat pump and second 13,500 BTU A/C unit Auto-ignition ducted furnace - 30,000 BTU 6 gal. gas/electric DSI auto-ignition water heater Entegra-exclusive, easy-operation legless dinette table 2-point lap safety belts in all designated seating locations Car seat tethers (select floorplans) Smoke alarm Carbon monoxide detector Fire extinguisher 10 cu. ft. 12V refrigerator Furrion® all-in-one cooktop and oven Residential-size microwave Large, recessed, stainless steel kitchen sink with cover LED-lit pressed countertops Flip-up countertop extension (select models) Decorative kitchen backsplash Pop-up charging station in kitchen with 120V outlets and USB ports Walk-around, queen-size bed with bedspread and nightstands (king size in 27A) USB port and wireless charging in nightstands Under-bed storage (select models) Bedroom TV prep Large wardrobes Bunks with industry-exclusive 300 lb. capacity each (29F) Wall-mounted tablet holder in each bunk (29F) Shower with decorative surround, glass door, skylight and light Recessed stainless steel bathroom sink Porcelain toilet with foot flush Powered roof vent in bathroom with wall switch	Base price ASHVILLE PEWTER GRAPHICS USA STANDARDS CUSTOMER VALUE PACKAGE BEDROOM TV THEATER SEATING SOFA FRONT OVERHEAD BUNK	179,168.00 n/c 9,923.00 383.00 525.00 2,993.00
<ul> <li>E-Z Drive™: Computer-balanced driveshaft, Bilstein® steering stabilizer, jounce bumpers, heavy-duty front and rear stabilizer bars, SACHS shocks</li> <li>One-piece, seamless, crowned fiberglass roof</li> <li>Exterior entertainment center with outside speakers and LED HD Smart TV mounted on swivel bracket</li> <li>Electric patio awning with LED lights</li> <li>Sildeout cover awnings</li> <li>1,000W inverter</li> </ul>		UNIT TOTAL	192,992.00
<ul> <li>Sony® infotainment center with Apple CarPlay® and Android Auto™</li> <li>Backup and side-view cameras</li> <li>Removable driver/passenger cockpit table</li> <li>LED HD Smart TV in living area</li> <li>Blackout night roller shades</li> </ul>		DEALER INSTALLED O	PTIONS

## Manufacturer's Suggested Retail Price \$192,992.00

TOTAL AMOUNT DOES NOT INCLUDE STATE AND LOCAL TAXES OR LICENSE FEES. THE PRICE SHOWN ABOVE MAY OR MAY NOT BE REPRESENTATIVE OF THE ACTUAL SELLING PRICE OF SIMILAR RECREATIONAL VEHICLES IN YOUR AREA.

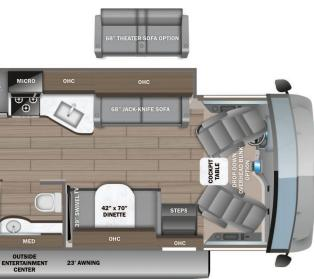


TIRES


Ib

Tire size (front):.....245/70R19.5G Tire size (mid):..... Tire size (rear):.....245/70R19.5G

\*\*\*Some dimensions may be rounded and may vary from the acutal dimensions\*\*\* \*\*\*Weights may be estimated calculations and may vary from the actual weight - refer to the vehicle weight labels for actual weights\*\*\* Floorplans, features and specifications are subject to change without notice.







#### CAPACITIES

Fresh water tank (gals.):72.00			
Gray water tank (gals.):49.00			
Black water/toilet tank			
(gals):			
Propane (lbs.):56			
Propane (gals.):13			
Water heater (gals.):0.00			